

ModCom® 3 Series

Heavy Duty LED Floodlight

Third generation floodlight designed to withstand the world's harshest and most demanding environments

Custom designed, high temperature optics improve safety, increase efficiency and maximize operator comfort

Optional Amber LEDs increase visibility and productivity in high fog, dust, and snowy conditions

Robust construction ideal for high vibration, high temperature and hazardous applications

Key Applications

- Draglines
- Electric rope shovels
- High bay lighting
- Waterline perimeter lighting
- General deck flood lighting
- Portal crane lighting
- Vessel perimeter lighting
- Aft wheelhouse lighting
- Deck flood lighting
- Bulk handling
- Chemical processing & storage
- Wastewater treatment plants
- Maintenance hangars
- Hazardous locations

Compliances

ETL/cETL Certified to:

- UL 1598 Suitable for Wet Locations
- UL 1598A Marine Outside Type (Saltwater)
- UL 844 Hazardous Location (pending)
 - Class I, Division 2 Groups A, B, C, D
- CSA C22.2 No. 250.0
- CSA C22.2 No. 137

CE

ABS

IP66

IP67 IP69K

DLC (contact factory)

LM79 and LM80 reports available

FCC Part 15, Subpart B, Class A standards for conducted and radiated emissions.



This product complies with domestic preference requirements such as BAA or TAA.
For additional information, visit phoenixlighting.com or consult your representative.

Specifications

Construction	Marine grade cast aluminum housing Adjustable powder coated steel mounting harp				
Finish	Black thermoset powder coat 2-step finish				
Hardware	Marine grade (316) stainless steel				
Lens	Clear, tempered glass				
Surge Protection	20kV (20kA)				
Light source	Up to 121W (LO), up to 231W (HI), up to 438W (MAX) Up to 15,000 lumens (LO) Up to 30,000 lumens (HI) Up to 52,500 lumens (MAX) Cool white (50K) or Amber (AM) LEDs CRI > 70 - standard Other CCT options available - contact factory 50,000 hour rated life				
Power source	120-277V, 50-60Hz; 277-480V, 50-60Hz 0-10V dimming option (DIM) Overload, over-voltage, over-temperature and short-circuit protection				
Wiring	72.00 inch (1829 mm) cord with pigtail Stranded wires Ability to continuous row mount				
Ambient operating temperature	-40°C to +60°C (LO & HI models) -40°C to +50°C (MAX model)				
Mounting	Indexed aiming and lockable in 5° increments Alternative brackets to match legacy hole patterns (B1)				
Vibration	6G at resonant frequency				
Weight	LO - 31.0 lb (14.1 kg) HI - 39.6 lb (18.0 kg) MAX - 49.2 lb (22.3 kg)				
Warranty	5 years				
For IES files see	wohsite or contact factory				

For IES files, see website or contact factory

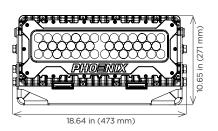
ModCom® 3 Series

Heavy Duty LED Floodlight

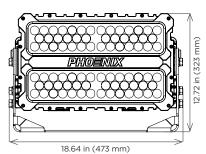


Dimensions (Standard)

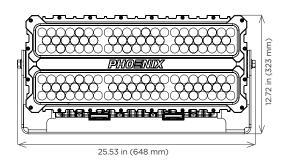
LO Model

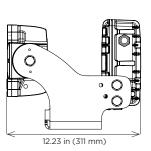


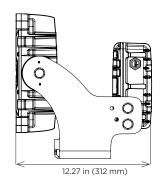
HI Model

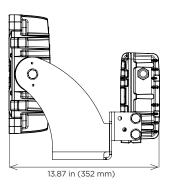


MAX Model

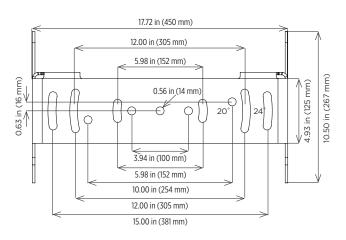




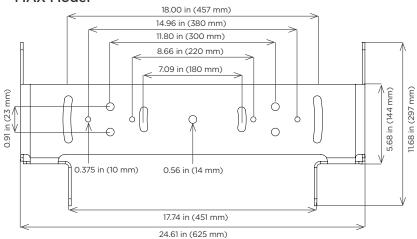




LO & HI Model



MAX Model

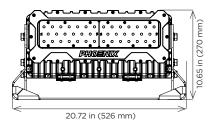


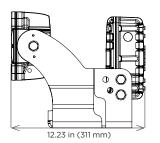


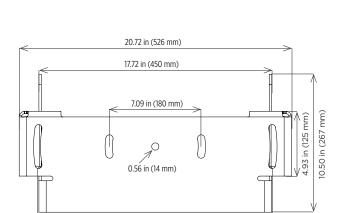
Heavy Duty LED Floodlight

Dimensions (Alternative Bracket 1, B1)

LO Model (B1)

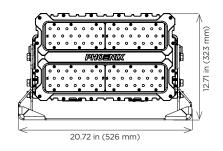


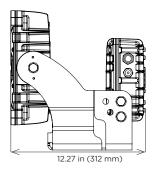


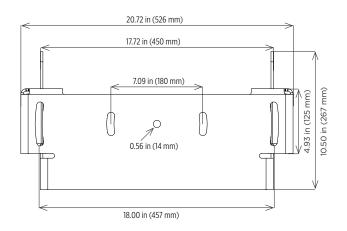


18.00 in (457 mm)

HI Model (B1)







ModCom® 3 Series

Heavy Duty LED Floodlight



Ordering Information

Example: MC3-LO-MF-120-277-50K

Fixture	Model	Optic	Voltage	Color Temperature	Options	Alternate Bracket ²
MC3	LO	WF	120-277	50K	DIM	B1 ³
	HI	MF	277-480	AM 1		
	MAX	WS				
		SP				
		VS				
		NG				

Model		Optic		Voltage		Color T	emperature	Option	s
LO HI MAX	up to 121W up to 231W up to 438W	WF MF WS SP VS NG	Wide flood Medium flood Wide spot Spot Very narrow spot No-glare/perimeter	120-277 277-480	120-277V, 50-60Hz 277-480V, 50-60Hz	50K AM¹	Cool white (5000K) LEDs Amber LEDs	DIM	Dimmable (0-10V)

Alternate Bracket²

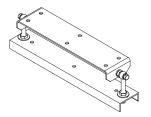
B1³ Alternate bracket B1

Notes

- 1 Lower light output than standard cool white models
- 2 Leave blank for standard mounting bracket
- Accommodates original ModCom*/MRSE* mounting pattern (LO & HI only). Replaces the mounting adapter bracket (AMB-MC2) used on ModCom 2*.

Special Projects: We may be able to accommodate your special projects, so please don't hesitate to ask about additional options. Minimum order quantities and/or extended lead times will apply. Contact your Phoenix representative with specific inquiries.

Accessories (order separately)

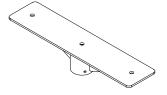


Boom Mount Kit

BMK-LO/HI/MAX



Safety Cable Kit SFCB-EM/MC

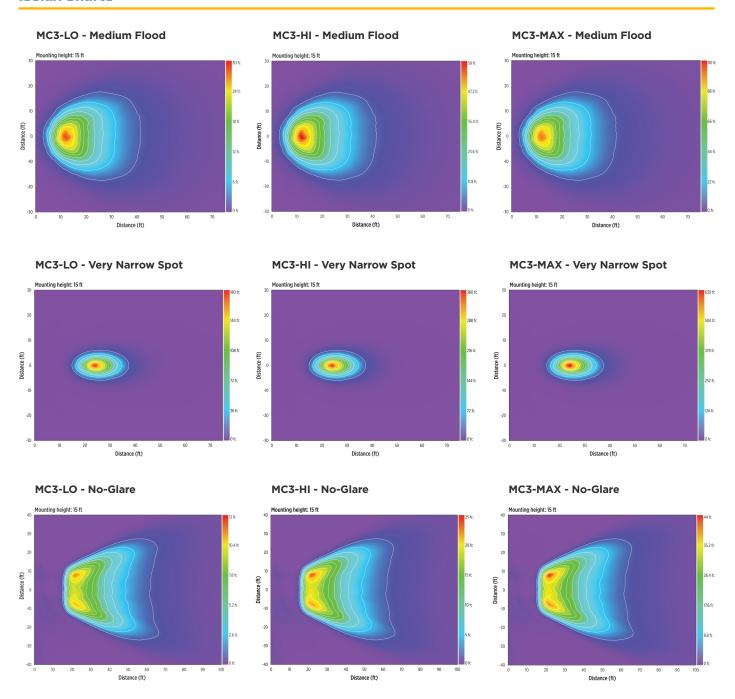


2 ¾ inch Tenon Mount PTM-LO/HI (LO & HI models only) PTM-MAX (MAX models only)

Heavy Duty LED Floodlight



Isolux Charts



Product design and specifications are subject to change without notice. The most current version of this specification sheet can be found at www.phoenixlighting.com.